

# Trust But Verify: Commissioning CEA Buildings and Systems

October 26, 2023





#### **POLL ALERT!**

What role do you play in the cultivation space?

- Equipment provider / Vendor
- Owner
- Grower
- Operations Manager
- Consultant / Advisor



# **Agenda**

Welcome, Introductions and Context


Understand How To Commission Integrated Equipment

Commissioning from Design Phase to Post-Planting

Commissioning from a Grower Perspective

Incentives Overview

Q & A





### **Today's Experts**





**Rob Eddy** 





**Chris Androney** 





Mike Zartarian





Josh Gerovac





Caleb Hayhoe



#### **Access Your California Virtual Classroom**

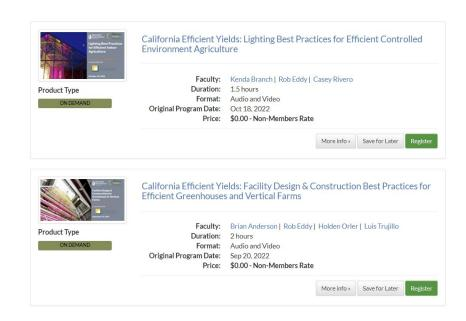


#### **Continue Learning Online**

Free guidance on efficient cultivation

- Recordings of live workshops
- Tip clips
- Downloadable resources

Create an account at resourceinnovation.org/California



All live workshops are available for on-demand viewing!

# shops

#### **SCE funded Workshops:**

October 26 | Trust But Verify: Commissioning CEA Buildings and Systems


Register and access other free resources on the RII catalog





#### **CEA Resources**





**Best Practices Guide** Featuring contributions from 15 Working Group member companies

Benchmarking Report Featuring annual resource consumption and productivity of twelve producers growing a variety of crops in greenhouse and indoor facilities across the US.

Access the reports for free on the RII catalog

#### **Start Collecting Data: Benchmarking**





Get Verified 🔾

#### What data should you collect?

- Energy consumption (all fuel types)
- Water consumption
- Water quality
- Production
- Use controls & automation systems to improve data collection (improve understanding of subsystems)

#### Calculated PowerScore

#47974088-21, Indoor, Grantsville, MD, Climate Zone 5A, July 2020 - June 2021





# **POLL ALERT!**

What role do you play in the cultivation space?

**Discuss Results** 





#### **POLL ALERT!**

How many zones do you typically look to control?

- 1-3
- 4-6
- 7-10
- 10+
- N/A





### What do we need to successfully commission a greenhouse?

- Integration is key!
- Be prepared!
- Does it work in manual?
- What do we need to have ready for commissioning?
- Who are the key people involved?
- Post commissioning what do we do now?

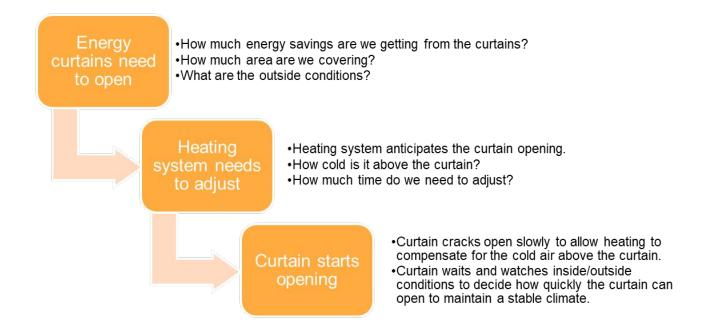




What makes an efficient installation? Integration!



#### **Example - Energy Curtains Opening in the Morning**



# RESOURCE INNOVATION

#### **Be Prepared for Commissioning**

#### **Greenhouse Info Needed:**

- How large are the growing areas?
- What type of materials are used?
- What type of heating equipment? Hot water, forced air, HVAC?
- What type of cooling equipment? Active, passive cooling?
- What irrigation is used? Flood floors, overhead, drippers?



#### **Equipment Info Needed:**

- Motor specs vents, pumps, etc.
- Curtain specs energy savings, radiation savings.
- Lighting specs LEDs, HID.
- Irrigation flow information, recipe specs, pump information.
- Energy boiler specs, chiller specs, co-gen specs.





#### Does the equipment work in Manual?

- Pre-checking equipment from manual controls saves time during commissioning.
- Are limits set? Pump rotations checked? Has irrigation been flushed? Has a pressure test been performed?
- Has point to point been done to verify sensors have been wired correctly?
- Pre-check is key for commissioning to run efficiently.







#### What else do we need for commissioning?

- Have a growing plan in place temperature, humidity, what climate settings are we going to use?
- What is our irrigation strategy?
- Be prepared to test irrigation have nutrients/acid/lye on site ready for test runs.
- Have handheld meters on hand for verification: temperature, humidity, EC, pH.
- Have areas prepped and ready for climate condition tests, test irrigation cycles to ensure everything is running optimally.



What makes an efficient installation? Integration!



#### What else do we need for commissioning?



- Having the key end users on site for training is invaluable.
- Face to face interaction allows for practical training and discussion.
- On-site training lets end users benefit from a blend of theory and hands-on learning.
- Building a relationship with your control providers is important for networking.

What makes an efficient installation? Integration!



### What if the installation isn't ready?

- If providers / suppliers are scheduled too early, controls can't be commissioned properly.
- Follow up visits may be needed which lead to delays an unexpected costs.
- The proper personnel cannot be trained properly or on time.
- Unexpected crop issues can be a result.
- Plan for the unexpected!





#### What if the installation isn't ready?



- Verification continues post commissioning
- Once plants move into a space, conditions change. Fine tuning post commissioning is a must.
- A maintenance SOP should be developed do sensors need to be checked? Calibrated?
- Is equipment running properly?
- Are there any other resources available from vendors to continue learning about the systems?

#### **POLL ALERT!**

How many zones do you typically look to control?

**Discuss Results** 





# Commissioning from Design Phase to Post-Planting

# POLL ALERT! What controls systems do you use?

- Water treatment plant
- Fertigation injection and distribution
- Environmental controls
- Lighting controls
- $CO_2$  monitoring and controls





#### **Horticultural Commissioning - Indoor Facilities**

Hort Commissioning focuses on making sure all of the building systems work properly together to support the main function of the facility - growing plants.



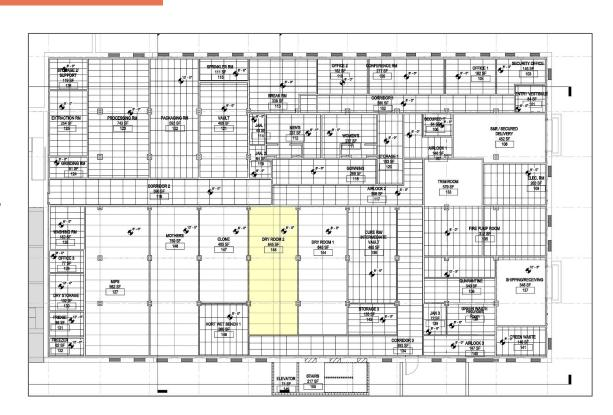


#### **Commissioning Begins During Design...**

 Mantra: 'Bad News Early is Good News'

#### Key Considerations:

- Will this system do what the owner / grower want it to do?
- How will this system be used?
- How will it be tested before and after plant load-in?
- How will it be maintained?





#### ...and Continues During Construction

- Details can be inspected as they are completed - like room sealing
- If changes are needed they can be done 'off the critical path' as construction continues
- Changes happen during construction - imperative to make sure these changes don't collide with other systems!




# **Data Driven Facility Tuning**



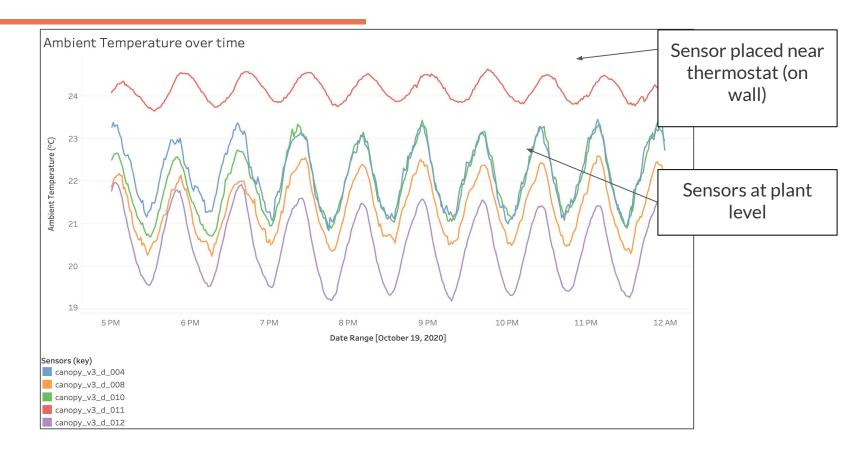








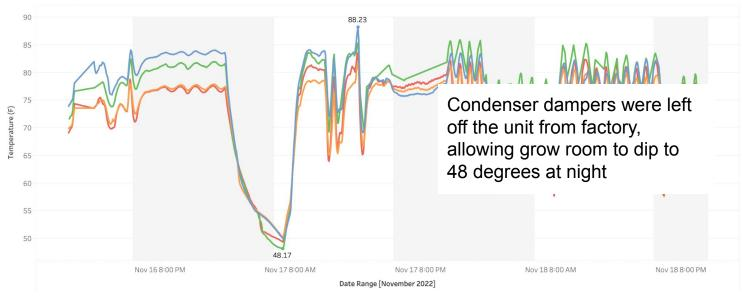
#### **Details: Sensor Placements**





#### **Looking for HVAC Anomalies at Startup**



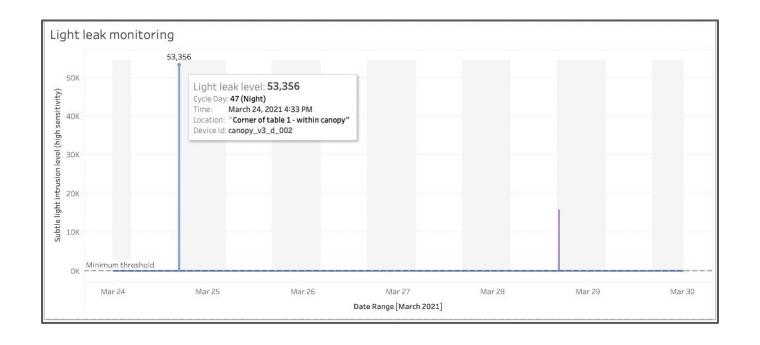


#### Device Description

- canopy-v4-d-002: Bench #3 Tier #1 \_ (Top-canopy)
- canopy-v4-d-003: Bench #3 Tier #1 \_ (Canopy)
- canopy-v4-d-013: Bench #10 Tier #1 \_ (Canopy)
- canopy-v4-d-019: Bench #11 Tier #2 \_ (Canopy)

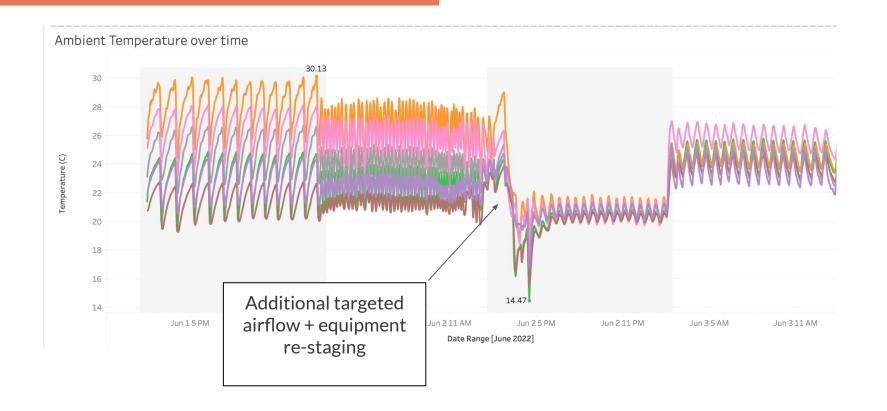


#### Details: Are you sure there are no light leaks?



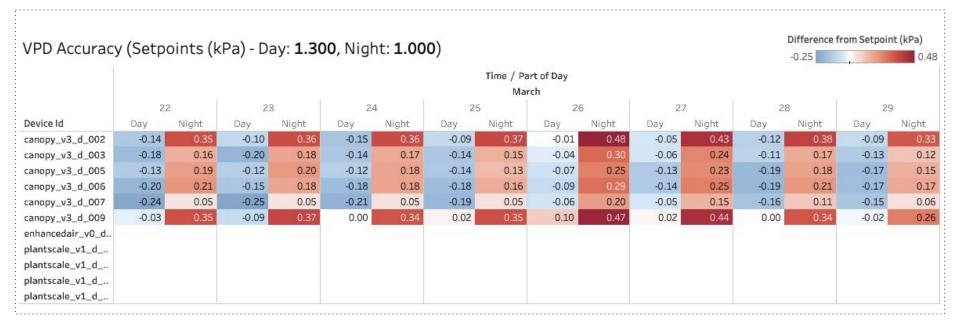


#### **Details: Controls Tuning**









# POLL ALERT!

What controls systems do you use?

**Discuss Results** 



**SECTION 04** 

# Commissioning from a Grower Perspective

#### **POLL ALERT!**

Please select the types of webinars you are interested in.

- 30 minute webinars
- 60 minute webinars
- Informal round table on a specific topic
- Multiple topics in one session
- Podcast, no visuals!
- Topic specific webinars




## **Avoid Catastrophic Failures!**



Lighting

• Irrigation/Fertigation














# RESOURCE INNOVATION INSTITUTE

# **Commissioning Lighting**





# **Commissioning Fertigation**







# **Dry Rooms**









#### Measure and Incentive Details Deemed



Measure	Measure Sizes	Incentive
Glycol Pump VFD	3hp – 25hp	\$1,500 - \$5,000 / unit
High-Low Bay LED Horticultural Lighting	4500 lumens – 65,900 lumens 130 LPW – 150+ LPW	\$30 - \$55 / unit
Efficient Ag Ventilation Fans	24 – 48 inch VSD	\$200 / unit \$195 / hp for VSD
Dust Collection Fan VSD	VFD on 10hp – 150hp motor	\$2,000 - \$15,000 / unit
VFD on Ag Well and Booster Pumps	<75 hp – 600hp	\$75 - \$200 / hp
Enhanced VFD on Ag Well and Booster Pumps	<75 hp – 600hp	\$150 / hp

#### Measure and Incentive Details Custom + NMEC\*



Measure	Measure Examples	Incentive per kWh	Incentive per kW
Lighting	<ul> <li>Lighting controls</li> <li>Horticulture lighting</li> <li>Exterior LED lighting</li> <li>Interior high/low bay LED lighting</li> </ul>	\$0.15	\$150
НVАС	<ul> <li>Horticulture HVAC system improvement</li> <li>HVAC controls and VFDs</li> <li>HVAC retro-commissioning</li> <li>Chiller (HVAC) compressor – VFD</li> <li>Ventilation fan – VFD</li> <li>Efficient dehumidification system</li> </ul>		
Refrigeration	<ul> <li>Refrigeration system insulation</li> <li>Refrigeration system controls and VFDs</li> <li>Condenser fan – VFD</li> <li>Chiller (process) compressor – VFD</li> <li>Evaporator coil fan – VFD</li> <li>Efficient refrigeration condensing unit</li> <li>Oversized air-cooled condenser</li> <li>Efficient refrigeration compressors</li> </ul>		

#### Measure and Incentive Details Custom + NMEC\*



Measure	Measure Examples	Incentive per kWh	Incentive per kW
Irrigation	<ul><li>Sprinkler/flood to drip irrigation</li><li>Distribution uniformity improvement</li><li>Irrigation scheduling</li></ul>	\$0.15	\$150
Compressed air	<ul><li> Compressed air controls</li><li> Compressed air system optimization</li></ul>		
Pumping	<ul> <li>Pump controls and VFDs</li> <li>Pumping system retro-commissioning</li> <li>Agricultural pumping system upgrades</li> <li>VFD on Ag well pump serving non-pressurized system (add-on equipment)</li> <li>VFD on Ag pump serving non-pressurized system</li> <li>Milk transfer pump – VFD</li> <li>Vacuum pumps – VFD</li> <li>Milking vacuum pumps - VFD</li> </ul>		
Wastewater	<ul> <li>Wastewater system controls and VFDs</li> <li>High efficiency blowers</li> <li>High efficiency pumps</li> <li>High efficiency aerators</li> <li>Wastewater treatment management system</li> <li>Wastewater chemically enhanced primary treatment/sedimentation</li> </ul>		

### Deemed & DI Water Heating Requirements & Incentives



Customers who located within a Disadvantaged Community (DAC) as defined by CalEnviroscreen 4.0 will receive a higher incentive than customers who are not. Customers who are classified as Hard-to-Reach (HTR) will be offered measures at no-cost.

Measure	Requirements	Standard Deemed Rebate	Increased Rebate for DAC Customers	DI Cost to Customer (for HTR and DAC customers only)
Steam Traps	<ul><li>&gt;= 12 hours of average daily use</li><li>Any pipe size</li></ul>	\$150 each	\$300 each	Not eligible
Storage Water Heaters	<ul><li>40 Gallon</li><li>&gt;= 0.64 UEF</li><li>Input rating &lt;= 75 kBtu/hr</li></ul>	\$20 per rated MBtuh	\$27 per rated MBtuh	No Cost
Storage Water Heaters	<ul><li>40 Gallon</li><li>&gt;= 0.68 UEF</li><li>Input rating &lt;= 75 kBtu/hr</li></ul>	\$22 per rated MBtuh	\$29 per rated MBtuh	No Cost
Process Boiler	<ul> <li>&gt;=90% CE Hot Water</li> <li>Must replace standard efficiency process boiler</li> <li>Input rating &lt;=20,000 kBtu/hr</li> </ul>	\$6 per rated MBtuh	\$10 per rated MBtuh	Not eligible
Process Boiler	<ul> <li>&gt;=85% CE Hot Water</li> <li>Must replace standard efficiency process boiler</li> <li>Input rating &lt;=20,000 kBtu/hr</li> </ul>	\$2 per rated MBtuh	\$2.95 per rated MBtuh	Not eligible
Process Boiler	<ul> <li>&gt;= 83% CE Steam</li> <li>Must replace standard efficiency process boiler</li> <li>Input rating &lt;=20,000 kBtu/hr</li> </ul>	\$3 per rated MBtuh	\$4.35 per rated MBtuh	Not eligible

## Deemed & DI Insulation Requirements & Incentives



Customers who located within a Disadvantaged Community (DAC) as defined by CalEnviroscreen 4.0 will receive a higher incentive than customers who are not. Customers who are classified as Hard-to-Reach (HTR) will be offered measures at no-cost.

Measure	Requirements	Standard Deemed Rebate	Increased Rebate for DAC Customers	DI Cost to Customer (for HTR and DAC customers only)
Tank Insulation	• 1" temperature application 120–170 degrees F solution	\$2.50/ square foot	\$4.00/ square foot	No Cost
Tank Insulation	• 2" temperature application 170–200 degrees F solution	\$3.25/ square foot	\$6.00/ square foot	No Cost
Fitting Insulation (no steam for DI)	<ul> <li>1" minimum insulation thickness</li> <li>&lt;= 1 inch pipe</li> <li>&lt;=15 and &gt;15 PSIG Steam or Hot Water</li> <li>½" minimum pipe diameter</li> </ul>	\$10.00-\$15.00/fitting	\$15.00-\$22.50/fitting	No Cost (Hot Water only)
Fitting Insulation (no steam for DI)	<ul> <li>1" minimum insulation thickness</li> <li>&gt; 1 inch pipe</li> <li>&lt;=15 and &gt;15 PSIG Steam or Hot Water</li> </ul>	\$14.00-\$40.00/fitting	\$22.00-\$60.00/fitting	No Cost (Hot Water only)
Pipe Insulation (no steam for DI)	<ul> <li>One inch minimum insulation thickness</li> <li>&lt;= 1" inch pipe, &lt;=15 and &gt;15 PSIG Steam, Hot Water, Indoor, and Outdoor - ½" minimum pipe diameter</li> <li>1 inch - &gt; 4 inch, &lt;=15 and &gt; 15 PSIG Steam, Hot Water, Indoor, and Outdoor</li> </ul>	\$2.50/ foot	\$4.00/ foot	No Cost (Hot Water only)

#### Deemed & DI Greenhouse Requirements & Incentives



Customers who located within a Disadvantaged Community (DAC) as defined by CalEnviroscreen 4.0 will receive a higher incentive than customers who are not. Customers who are classified as Hard-to-Reach (HTR) will be offered measures at no-cost.

Measure	Requirements	Standard Deemed Rebate	Increased Rebate for DAC Customers	DI Cost to Customer (for HTR and DAC customers only)
Greenhouse Heat Curtain – Existing or New Construction	<ul> <li>Natural gas savings rating &gt;=40%</li> <li>Single layer interior curtain</li> <li>The heat curtain must have a warranty/product life of five years</li> <li>The installation must allow the curtain to be automatically or manually moved into place.</li> </ul>	area	\$0.50/ square foot floor area	No Cost
Greenhouse Infrared Film - Existing	<ul> <li>Must be infrared, anti-condensate, polyethylene plastic</li> <li>Minimum thickness of six thousandths of an inch</li> <li>Cannot be installed on greenhouse walls</li> </ul>	\$0.05/ square foot film area	\$0.10 / square foot film area	No Cost
Greenhouse Infrared Film – New Construction	<ul> <li>Must be infrared, anti-condensate, polyethylene plastic</li> <li>Minimum thickness of six thousandths of an inch</li> <li>Cannot be installed on greenhouse walls</li> </ul>	\$0.02/ square foot film area	\$0.02/ square foot film area	No Cost

#### **Custom Measure Incentives**







Measures	Standard Incentive (\$/Therm Savings)	DAC Incentive (\$/Therm Savings)
Boiler System Upgrades	\$2.50	\$3.00
Condensing Unit Heater	\$2.50	\$3.00
Direct Contact Water Heater	\$2.50	\$3.00
Greenhouse Environmental Controls	\$2.50	\$3.00
Greenhouse IR Space Heating	\$2.50	\$3.00
Greenhouse Under-Bench Heating	\$2.50	\$3.00
Heat Recovery, Dehumidification Air Reheat	\$2.50	\$3.00
Process Heat Recovery	\$2.50	\$3.00
Process Pump VFD	\$2.50	\$3.00
Combined Heat and Power	\$2.50	\$3.00
Infrared Heating for Post-Harvest	\$2.50	\$3.00
Greenhouse Envelope Upgrades	\$2.50	\$3.00
Ozone Cleaning and Laundry	\$2.50	\$3.00
Greenhouse Retro commissioning	\$1.25	\$1.25

#### Measure and Incentive Eligibility



#### **Basic Requirements for All Measures**

- Customers must meet general program eligibility requirements to apply for AgEE Program incentives
- All equipment must be new electric powered equipment
- Qualifying equipment must be purchased and installed between July 5, 2022, and December 31, 2025. The purchase date of the equipment must be within the calendar year that the application is submitted unless indicated otherwise.
- All required efficiencies must exceed Title 20 and 24 standards.

#### Training and education on broader participation benefits

- Energy savings
- Non-energy benefits (e.g., increased yield, worker safety, animal comfort, etc.)
- Building energy assessments
- Energy benchmarking
- Technical support in selecting the most beneficial measures
- Ongoing guidance regarding measure installation and usage
- Financing assistance through incentives and promotion of on-bill financing
- Provide customers with education on accessing grants such as those from the USDA
- Dedicated outreach for DAC and HTR customers

# Program Delivery and Customer Services





Get in touch with us:

Caleb Hayhoe
AgEE Program Manager
caleb.hayhoe@icf.com

Ben Cooper AgEE Program Manager benc@ensave.com

in linkedin.com/company/icf-international/

twitter.com/icf

f https://www.facebook.com/ThisIsICF/

icf.com



- Integrate equipment for most effective installation
- Commission to validate that integration of equipment has been done properly
- Once plants are in place, commissioning will need to be fine-tuned
- Commissioning needs to start in design phase
- Mantra: "Bad news early is good news."
- Changes during construction phase are more likely to be troublesome



# **Today's Experts**





**Rob Eddy** 



**Chris Androney** 



Mike Zartarian



Josh Gerovac



Caleb Hayhoe







**SYMBIESCENT** 



josh@symbiescent.com

caleb.hayhoe@icf.com





Visit us at www.ResourceInnovation.org

P.O. Box 5981 Portland, Oregon 97228 rob@resourceinnovation.org bryce@resourceinnovation.org









